

SAW Components

SAW Filter for smallcells Band I Uplink

Series/type: Ordering code:

B9610 B39202B9610P810

Date: Version: April 14, 2014 2.0

© EPCOS AG 2015. Reproduction, publication and dissemination of this publication, enclosures hereto and the information contained therein without EPCOS' prior express consent is prohibited.

EPCOS AG is a TDK Group Company.

公TDK

1950.00 MHz

B9610

SAW Components


SAW Filter for smallcells

Data sheet

SMD

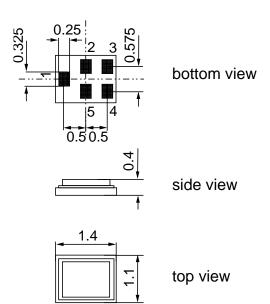
Application

- Low-loss RF filter for smallcells
- Usable passband 60 MHz
- No matching network required for operation at 50 Ω
- Unbalanced to unbalanced operation



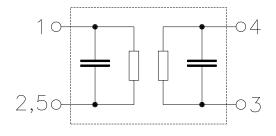
Features

- Package size 1.4 x 1.1 mm²
- Max Package height 0.4 mm
- Package code QCS5P
- RoHS compatible
- Approximate weight 0.003 g
- Package for Surface Mount Technology (SMT)
- Ni, gold-plated terminals
- Electrostatic Sensitive Device (ESD)
- Moisture Sensitivity Level 3



Pin configuration

- 1 Input
- 4 Output
- 2,3,5 To be grounded



Please read *cautions and warnings and important notes* at the end of this document.

SAW Filter for smallcells

Data sheet

Characteristics

Temperature range for specification:	Т	=	−10 °C to +85 °C
Terminating source impedance:	Z_S	=	50 Ω
Terminating load impedance:	Z_L	=	50 Ω

SMD

		min.	typ. @ 25 °C	max.	
Center frequency	f _C		1950.00		MHz
Maximum insertion attenuation 1920.0 1980.0	MHz α_{max}		2.0	3.0	dB
Amplitude ripple (p-p) 1920.0 1980.0	MHz $\Delta \alpha$	_	1.0	1.8	dB
VSWR 1920.0 1980.0	MHz	_	1.8	2.2	
Error Vector Magnitude @f _{Carrier} 1922.4 1977.6	MHz EVM ¹⁾		2.3	3.0	%
Attenuation50.0960.0960.01575.01575.01576.01576.01730.01730.02025.02110.02200.03100.03960.06000.0	α MHz MHz MHz MHz MHz MHz MHz MHz MHz MHz	27 25 32 30 30 35 35 33 30 20	35 34 36 38 55 40 39 45 30		dB dB dB dB dB dB dB dB dB dB dB

¹⁾ Error Vector Magnitude (EVM) based on definition given in 3GPP TS 25.141.



1950.00 MHz

3



1950.00 MHz

B9610

SAW Components

SAW Filter for smallcells

Data sheet

Maximum ratings

Operable temperature range	Т	-40/+85	°C	
Storage temperature range	T _{stg}	-40/+85	°C	
DC voltage	V _{DC}	0	V	
ESD voltage	V_{ESD}	50 ¹⁾	V	machine model, 10 pulses
Input power at				
1920.0 1980.0 MHz	P _{IN}	10	dBm	CW, 100000 hrs @ 85deg

SMD

¹⁾ acc. to JESD22-A115B (machine model), +/- 10 pulses.

4

②TDK

1950.00 MHz

B9610

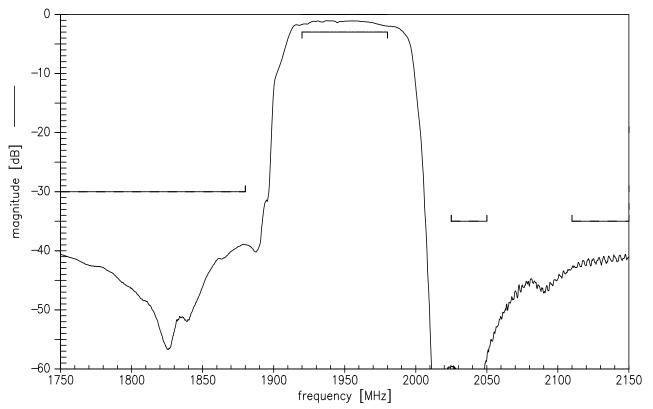
SAW Components

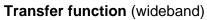
SAW Filter for smallcells

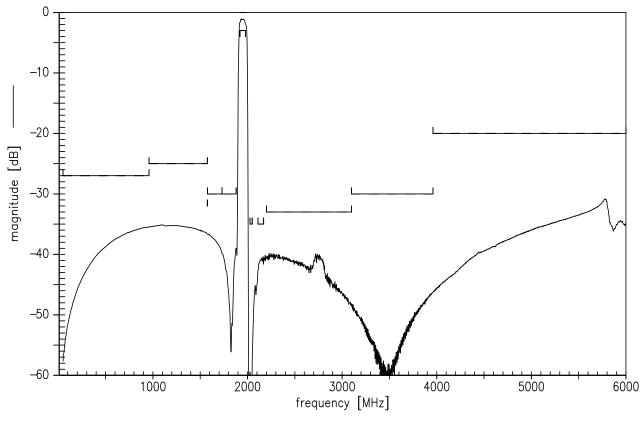
Data sheet

SMD

Transfer function (Narrowband)



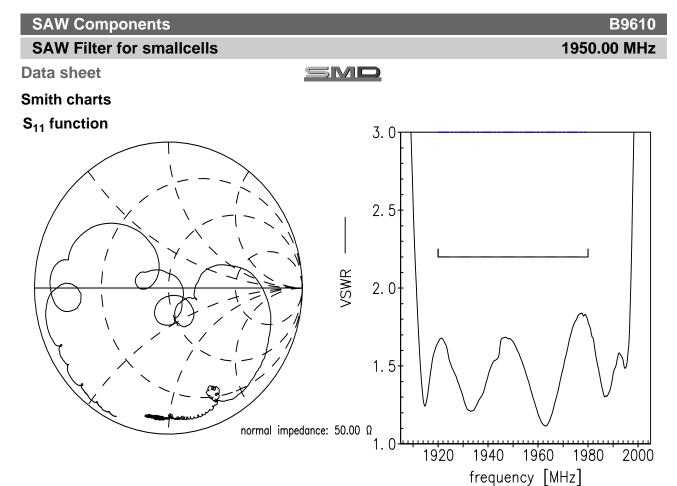




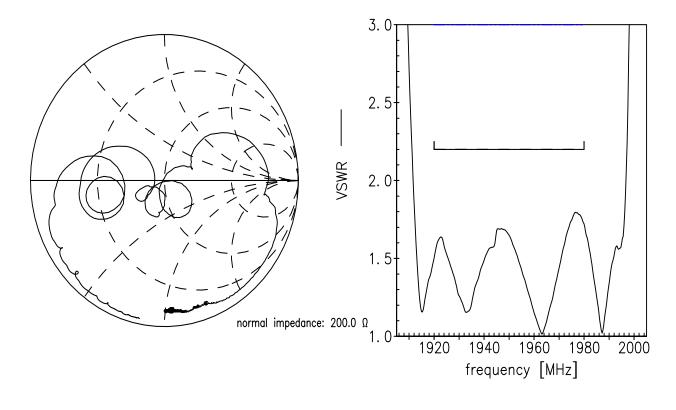
5

April 14, 2014

②TDK



S₂₂ function



⇔TDK

1950.00 MHz

B9610

SAW Components

SAW Filter for smallcells

Data sheet

SMD

References

Туре	B9610
Ordering code	B39202B9610P810
Marking and package	C61157-A8-A9
Packaging	F61074-V8237-Z000
Date codes	L_1126
S-parameters	B9610_NB.s2p, B9610_WB.s2p See file header for port/pin assignment table.
Soldering profile	S_6001
RoHS compatible	RoHS-compatible means that products are compatible with the requirements according to Art. 4 (substance restrictions) of Di- rective 2011/65/EU of the European Parliament and of the- Council of June 8th, 2011, on the restriction of the use of certain hazardous substances in electrical and electronic equipment ("Directive") with due regard to the application of exemptions as per Annex III of the Directive in certain cases.
Moldability	Before using in overmolding environment, please contact your EPCOS sales office.
Matching coils	See Inductor pdf-catalog <u>http://www.tdk.co.jp/tefe02/coil.htm#aname1</u> and Data Library for circuit simulation <u>http://www.tdk.co.jp/etvcl/index.htm</u> for a large variety of matching coils.

For further information please contact your local EPCOS sales office or visit our webpage at www.epcos.com.

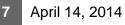
Published by EPCOS AG

Systems, Acoustics, Waves Business Group P.O. Box 80 17 09, 81617 Munich, GERMANY

© EPCOS AG 2014. This brochure replaces the previous edition.

For questions on technology, prices and delivery please contact the Sales Offices of EPCOS AG or the international Representatives.

Due to technical requirements components may contain dangerous substances. For information on the type in question please also contact one of our Sales Offices.



The following applies to all products named in this publication:

- 1. Some parts of this publication contain statements about the suitability of our products for certain areas of application. These statements are based on our knowledge of typical requirements that are often placed on our products in the areas of application concerned. We nevertheless expressly point out that such statements cannot be regarded as binding statements about the suitability of our products for a particular customer application. As a rule, EPCOS is either unfamiliar with individual customer applications or less familiar with them than the customers themselves. For these reasons, it is always ultimately incumbent on the customer to check and decide whether an EPCOS product with the properties described in the product specification is suitable for use in a particular customer application.
- 2. We also point out that in individual cases, a malfunction of electronic components or failure before the end of their usual service life cannot be completely ruled out in the current state of the art, even if they are operated as specified. In customer applications requiring a very high level of operational safety and especially in customer applications in which the malfunction or failure of an electronic component could endanger human life or health (e.g. in accident prevention or life-saving systems), it must therefore be ensured by means of suitable design of the customer application or other action taken by the customer (e.g. installation of protective circuitry or redundancy) that no injury or damage is sustained by third parties in the event of malfunction or failure of an electronic component.
- 3. The warnings, cautions and product-specific notes must be observed.
- 4. In order to satisfy certain technical requirements, some of the products described in this publication may contain substances subject to restrictions in certain jurisdictions (e.g. because they are classed as hazardous). Useful information on this will be found in our Material Data Sheets on the Internet (www.epcos.com/material). Should you have any more detailed questions, please contact our sales offices.
- 5. We constantly strive to improve our products. Consequently, the products described in this publication may change from time to time. The same is true of the corresponding product specifications. Please check therefore to what extent product descriptions and specifications contained in this publication are still applicable before or when you place an order. We also reserve the right to discontinue production and delivery of products. Consequently, we cannot guarantee that all products named in this publication will always be

quently, we cannot guarantee that all products named in this publication will always be available. The aforementioned does not apply in the case of individual agreements deviating from the foregoing for customer-specific products.

- 6. Unless otherwise agreed in individual contracts, all orders are subject to the current version of the "General Terms of Delivery for Products and Services in the Electrical Industry" published by the German Electrical and Electronics Industry Association (ZVEI).
- 7. The trade names EPCOS, BAOKE, Alu-X, CeraDiode, CeraLink, CeraPlas, CSMP, CSSP, CTVS, DeltaCap, DigiSiMic, DSSP, FilterCap, FormFit, MiniBlue, MiniCell, MKD, MKK, MLSC, MotorCap, PCC, PhaseCap, PhaseCube, PhaseMod, PhiCap, SIFERRIT, SIFI, SIKOREL, SilverCap, SIMDAD, SiMic, SIMID, SineFormer, SIOV, SIP5D, SIP5K, TFAP, ThermoFuse, WindCap are trademarks registered or pending in Europe and in other countries. Further information will be found on the Internet at www.epcos.com/trademarks.

8